

### INTRODUCTION

Dear Customer,

As one of the leading global ocean carriers, Hapag-Lloyd operates a modern container fleet, offering innovative transport solutions and suitable container types to meet your requirements for any kind of cargo.

Hapag-Lloyd has always put a strong focus on product quality, innovation and eco-friendliness, and maintains an active dialogue with authorities and container manufacturers. Accordingly, the following aspects provide you with additional benefits when placing your transport order:

- Consistently high quality standard of our container equipment through worldwide certification and regularly supervised inspection procedure
- Adherence to the latest safety standards, regulations and all relevant ISO norms
- Environmentally-sustainable solutions for preserving natural resources (e.g. steel-floor containers)
- Energy-efficient transport of temperature-controlled goods: our reefer fleet provides an accurate temperature control and is equipped with the latest technology for better insulation & less power consumption
- Technical design for greater durability & payload
- Greater cargo safety through additional lashing points
- Covering special stuffing & transportation needs with the unique Hapag-Lloyd Hardtop containers

At Hapag-Lloyd, we cover a wide range of standard and special containers to ensure that you can **choose exactly the right equipment for your commodity**.

This **container specification booklet** provides guidance on the main technical data for Hapag-Lloyd containers, with a focus on dimensions, weights and design features.

For further advice or verification of your special transport requirements, please do not hesitate to contact your <u>local Hapag-Lloyd office</u> for assistance.

For additional information about <u>out-of-gauge cargo</u>, <u>equipment-type</u> <u>groups</u> and <u>container packing</u> please visit us on our website.

Yours sincerely

or Director Container Steerin

Senior Director Container Steering

Frank Nachbar

Director Container Engineering & Maintenance

### GENERAL INFORMATION

### Maximum gross weights

### 20' containers:

Up to 32,500 kg (71,650 lbs) for general purpose containers and up to 45,000 kg (99,207 lbs) for Flatracks.

### 40' and 45' containers:

Up to 32,500 kg (71,650 lbs) for general purpose containers, up to 60,000 kg (123,276 lbs) for Flatracks and 35,000 kg (77,161 lbs) for reefer containers.

### Weight limits for road and rail transport

For individually valid limits, contact your local Hapag-Lloyd office.

### Floor loads

A container floor is capable of carrying a forklift truck with a maximum axle load of 5,460 kg (12,037 lbs), if the contact area per wheel is at least 142 cm² (22 in²) (ISO 1496/I), whereas **the steel-floor containers** provide a maximum axle load of 9,200 kg (20,282 lbs), valid for all commonly available forklifts.

### **Concentrated loads**

Concentrated loads are loads that are not evenly distributed over the full length of the floor when stowing heavy cargo in containers; as opposed to flats or platforms, special care has to be taken that concentrated loads do not exceed the strength of the bottom construction of the container.

The maximum spread load should not exceed:

- for 20' containers: 4.8 tons (10,582 lbs) per running meter in length, and 7.6 tons (16,755 lbs) for steel floor containers only
- for 40' containers: 3 tons per running meter in length, and 6.0 tons (6.614 lbs) for steel-floor containers only
- load must not exceed maximum payload

#### Gooseneck tunnel on 401 containers

All Hapag-Lloyd 40' containers are fitted with a gooseneck tunnel to enable transport on a gooseneck chassis.

#### Timber treatment

Exposed timber is treated according to Australian, European, Chinese and American requirements.

### **Container markings**

Containers display the ISO size type code. For further information please see page 50.

### External and minimum internal dimensions (according to ISO)

The following table gives the overall dimensions and the minimum internal dimensions and door openings for general purpose containers as standardised in ISO 668:

			Length		Width	Height	
Dimensions	mm	20'	40'	45'	8'	8' 6''	9' 6''
	ft	6,058	12,192	13,716	2,438	2,591	2,896
Minimum internal dimensions	mm	5,898	12,029	13,556	2,350	2,350	2,667
	ft	19' 4¹/ <sub>8</sub> "	39' 5 <sup>1</sup> / <sub>2</sub> "	44' 5 <sup>5</sup> / <sub>8</sub> "	7' 8 <sup>1</sup> / <sub>2</sub> "	7' 81/ <sub>2</sub> "	8' 9"
Minimum door opening dimensions	mm ft				2,337 7' 8"	2,261 7' 5"	2,565 8' 5"

### **Tolerances internal dimensions**

The internal dimensions and door openings of all Hapag-Lloyd containers correspond to ISO standards. However, the dimensions mentioned on the following pages are nominal figures. Because of production tolerances, a difference in measurement is possible:

Tolerances	Length	Width	Height
	mm	mm	mm
	ft	ft	ft
Maximum difference	10	10	10
	3/8"	³/8"	3/8"

The container series displayed only represent a sample of the entire fleet.

		Size	Page
	INTRODUCTION & GENERAL INFORMATION		3
ntainer	GENERAL PURPOSE CONTAINER	20' 40'	8 10
General Purpose Container	HIGH CUBE GENERAL PURPOSE CONTAINER	40'	12
General P	HIGH CUBE GENERAL PURPOSE CONTAINER	45'	14
iiner	HARDTOP CONTAINER	20' 40'	16 18
Hardtop Container	HIGH CUBE HARDTOP CONTAINER	40'	20
Hard	ROOF AND DOOR OPENINGS OF HARDTOP CONTAINERS	20' 40' 40'/9'6"	22
tainer	OPEN TOP CONTAINER	20' 40'	24 26
Open Top Container	HIGH CUBE OPEN TOP CONTAINER	40'	28
Oper	ROOF AND DOOR OPENINGS OF OPEN TOP CONTAINERS	20' 40' 40'/9'6"	30

	STEEL-FLOOR CONTAINER - ALL TYPES		32
ats	FLATRACK	20'	34
Platforms / Flats	HIGH CUBE FLATRACK	40'	36
Plat	PLATFORM (Collapsed Flatrack)	20' 40'	38
ner	REFRIGERATED CONTAINER (Temperature-controlled container)	20'	40
Reefer Container	HIGH CUBE REFRIGERATED CONTAINER (Temperature-controlled container)	40'	42
Rec	CONTROLLED ATMOSPHERE		44
	TANK CONTAINER	20'	49
	CHANGE OF TEMPERATURE SETPOINT ON REFRIGERATED CONTAINERS		46
	ELECTRIC PLUGS ON REFRIGERATED CONTAINERS		48
	ESSENTIAL CONVERSION FACTORS		50
	CONTAINER SIZE TYPE CODES ACCORDING TO ISO 6346		51



- Suitable for any general cargo
- Fork-lift pockets for loaded containers
- Various lashing devices with a permissible load of 1,000 kg (2,205 lbs) each on the top and bottom longitudinal rails and the corner posts
- Lashing rings on each top longitudinal rail, particularly suitable for the transport of hanging garment equipment

- Majority of containers tested and certified for ONE-DOOR-OFF OPERATION, but then with limited stack weight
- Containers may be equipped with liner bags suitable for bulk cargo, e.g. malt
- Floor height 170 mm (ground level to interior floor surface, tolerance deviation possible)

	Insi	de dimens	ions	Door o	penings		Weights		Capacity		
8' 6" high	Length	Width	Height	Width	Height	Max.	Tare	Max.		Hapag-	Lloyd
						gross		payload		serial n	umber
	mm	mm	mm	mm	mm	kg	kg	kg	m³	excerpt	
	ft	ft	ft	ft	ft	lbs	lbs	lbs	ft <sup>3</sup>		
Wooden floor	5,900	2,352	2,393	2,340	2,292	32,500	2,300	30,200	33.2	HLBU	136800-139299
Steel container with	19' 41/4"	7' 85/8"	7' 101/4"	7' 81/8"	7' 61/4"	71,650	5,071	66,579	1,172		
corrugated walls			2,395				2,350	30,150		HLXU	115000-132999
-			7' 101/4"				5,181	66,469		HLXU	339700-346799
	5,898		2,393		2,280	30,480	2,300	28,180	33.0	CPSU	170000-183199
	19' 4 <sup>1</sup> / <sub>8</sub> "		7' 101/4"		7' 5¾"	67,196	5,071	62,126	1,165		

	Insi	de dimens	ions	Door o	penings	Weights			Capacity			
8' 6" high	Length	Width	Height	Width	Height	Max. gross	Tare	Max. payload	m <sup>3</sup>	serial nu	Hapag-Lloyd serial number	
	mm ft	mm ft	mm ft	mm ft	mm ft	kg lbs	kg lbs	kg lbs	ft <sup>3</sup>	excerpt		
Steel floor	5,900	2,352	2,393	2,340	2,292	32,500	2,250	30,250	33.2	HLBU	171950-173449	
Steel container with	19' 41/4"	7' 85/8"	7' 101/4"	7' 81/8"	7' 61/4"	71,650	4,960	66,690	1,172	HLBU	173450-174949	
corrugated walls			2,395				2,570	29,930		HLXU	340700-340799	
			7' 101/4"				5,666	65,984				
							2,300	30,200		HLBU	136800-139299	
							5,071	66,579				

- 1) 10 lashing rings on each top longitudinal rail; particularly suitable for the transport of hanging garments racks.
- <sup>2</sup>) Provided with passive vents.
- 3) Provided with extra lashing rings/bars for the transport of liner bags in the corner posts adjacent to the corner castings.
- 4) For special information please see 20' Hard Top Container.
- 5) Max Gross 30 480 kg



- Suitable for any general cargo
- Various lashing devices with a permissible load of 1,000 kg (2,205 lbs) each on the top and bottom longitudinal rails and the corner posts
- Lashing rings on each top longitudinal rail, particularly suitable for the transport of hanging garment equipment
- Majority of containers tested and certified for ONE-DOOR-OFF OPERATION, but then with limited stack weight
- Floor height 170 mm (ground level to interior floor surface, tolerance deviation possible)

	Insid	de dimensi	ions	Door o	penings		Weights		Capacity
8' 6" high	Length	Width	Height	Width	Height	Max. gross	Tare	Max. payload	
	mm	mm	mm	mm	mm	kg	kg	kg	m³
	ft	ft	ft	ft	ft	lbs	lbs	lbs	ft <sup>3</sup>
Wooden floor	12,032	2,352	2,395	2,340	2,292	32,500	3,700	28,800	67.7
Steel container with	39' 55/8"	7' 85/8"	7' 101/4"	7' 81/8"	7' 61/4"	71,650	8,157	63,493	2,391
corrugated walls							3,750	28,750	
							8,267	63,383	
	12,029	2,350	2,392			30,480	3,780	26,700	
	39' 5½"	7' 8½"	7' 101/8"			67,196	8,333	58,863	

Hapag-Lloyd serial number excerpt						
HLBU	124400-127699					
HLXU	536500-541499					
HLBU	112100-114899					
HLBU	151600-153899					
HLXU	439700-447168					
HLXU	448000-449999					
HLXU	502000-507749					

- 1) 10 lashing rings on each top longitudinal rail; particularly suitable for the transport of hanging garments racks.
- <sup>2</sup>) Provided with passive vents.
- 3) Provided with extra lashing rings/bars for the transport of liner bags in the corner posts adjacent to the corner castings.
- 4) For special information please see 20' Hard Top Container.
- 5) Max Gross 30 480 kg

ISO Size Type Code: 45G0, 45G1



- Suitable for voluminous cargo up to max. 2.70 m (8' 101/4") height
- Various lashing devices with a permissible load of 1,000 kg (2,205 lbs) each on the top and bottom longitudinal rails and the corner posts
- Lashing rings on each top longitudinal rail, particularly suitable for the transport of hanging garment equipment
- Majority of containers tested and certified for ONE-DOOR-OFF OPERATION, but then with limited stack weight
- Floor height 170 mm (ground level to interior floor surface, tolerance deviation possible)
- Consider over-height for inland transportation (e.g. bridges, clearances, tunnels etc.)

	Inside dimensions			Door or	penings	Weights			Capacity
9' 6" high	Length	Width	Height	Width	Height	Max. gross	Tare	Max. payload	
	mm ft	mm ft	mm ft	mm ft	mm ft	kg lbs	kg Ibs	kg lbs	m³ ft³
Wooden floor	12,032	2,342	2,700	2,340	2,597	32,500	3,850	28,650	76.3
Steel container with	39' 55/8"	7' 81/2"	8' 101/4"	7' 81/8"	8' 61/4"	71,650	8,488	63,162	2,695
corrugated walls		2,352					3,900	28,600	
		7' 85/8"					8,598	63,052	
		2,342							
		7' 81/8"							

Hapag-Lloyd serial number excerpt						
106300-109299						
114900-116524						
141100-144399						
147300-149799						
128700-133499						
823250-824749						

Inside dimensions			Door o	penings	Weights			Capacity
Length	Width	Height	Width	Height	Max.	Tare	Max.	
mm	mm	mm	mm	mm	kg	kg	kg	m³
ft	ft	ft	ft	ft	lbs	lbs	lbs	ft <sup>3</sup>
12,032	2,352	2,700	2,340	2,597	32,500	4,300	28,200	76.4
39' 55/8"	7' 85/8"	8' 101/4"	7' 81/8"	8' 61/4"	71,650	9,480	62,170	2,698
	2,342					3,950	28,550	76.3
	7' 81/8"					8,708	63,603	2,695
						3,830	28,670	
						8,444	63,206	
	Length mm ft 12,032	Length Width  mm mm ft ft 12,032 2,352 39' 55/8" 7' 85/8" 2,342	Length         Width         Height           mm         mm         mm           ft         ft         ft           12,032         2,352         2,700           39' 55/8"         7' 85/8"         8' 101/4"           2,342         8' 101/4"	Length         Width         Height         Width           mm         mm         mm         mm           ft         ft         ft         ft           12,032         2,352         2,700         2,340           39' 55/8"         7' 85/8"         8' 101/4"         7' 81/8"	Length         Width         Height         Width         Height           mm         mm         mm         mm         mm         mm         mm         mm         ft         ft <td>Length         Width         Height         Width         Height gross         Max. gross           mm         mm         mm         mm         kg           ft         ft         ft         ft         lbs           12,032         2,352         2,700         2,340         2,597         32,500           39' 55/8"         7' 85/8"         8' 101/4"         7' 81/8"         8' 61/4"         71,650</td> <td>Length         Width         Height         Width         Height gross are gross         Tare gross kg kg kg kg kg lbs           mm         ft         ft         ft         ft         lbs         lbs           12,032         2,352         2,700         2,340         2,597         32,500         4,300           39' 55/8"         7' 85/8"         8' 101/4"         7' 81/8"         8' 61/4"         71,650         9,480           2,342         7' 81/8"         7' 81/8"         3,950         8,708           3,830         3,830         3,830</td> <td>Length         Width         Height         Width         Height gross         Max. gross kg kg kg kg kg kg lbs         Tare payload kg kg lbs           mm         ft         ft         ft         ft         ft         lbs         lbs           12,032         2,352         2,700         2,340         2,597         32,500         4,300         28,200           39' 55/8"         7' 85/8"         8' 101/4"         7' 81/8"         8' 61/4"         71,650         9,480         62,170           2,342         7' 81/8"         8' 63,603         8,708         63,603           3,830         28,670</td>	Length         Width         Height         Width         Height gross         Max. gross           mm         mm         mm         mm         kg           ft         ft         ft         ft         lbs           12,032         2,352         2,700         2,340         2,597         32,500           39' 55/8"         7' 85/8"         8' 101/4"         7' 81/8"         8' 61/4"         71,650	Length         Width         Height         Width         Height gross are gross         Tare gross kg kg kg kg kg lbs           mm         ft         ft         ft         ft         lbs         lbs           12,032         2,352         2,700         2,340         2,597         32,500         4,300           39' 55/8"         7' 85/8"         8' 101/4"         7' 81/8"         8' 61/4"         71,650         9,480           2,342         7' 81/8"         7' 81/8"         3,950         8,708           3,830         3,830         3,830	Length         Width         Height         Width         Height gross         Max. gross kg kg kg kg kg kg lbs         Tare payload kg kg lbs           mm         ft         ft         ft         ft         ft         lbs         lbs           12,032         2,352         2,700         2,340         2,597         32,500         4,300         28,200           39' 55/8"         7' 85/8"         8' 101/4"         7' 81/8"         8' 61/4"         71,650         9,480         62,170           2,342         7' 81/8"         8' 63,603         8,708         63,603           3,830         28,670

HLXU	655900-655999					
HLBU	174950-175149					
HLBU	127700-128699					

- 1) 10 lashing rings on each top longitudinal rail; particularly suitable for the transport of hanging garments racks.
- <sup>2</sup>) Provided with passive vents.
- 3) Provided with extra lashing rings/bars for the transport of liner bags in the corner posts adjacent to the corner castings.
- 4) For special information please see 20' Hard Top Container.
- 5) Max Gross 30 480 kg

ISO Size Type Code: L5G0, L5G1



- Suitable for voluminous cargo up to max. 2.70 m (8' 101/4") height
- Units built with corner castings at 40 ft and 45 ft positions
- Various lashing devices with a permissible load of 1,000 kg (2,205 lbs) each on the top and bottom longitudinal rails and the corner posts
- Floor height 170 mm (ground level to interior floor surface, tolerance deviation possible)
- Consider over-height for inland transportation (e.g. bridges, clearances, tunnels etc.)

	Insi	de dimensi	ons	Door o	penings		Capacity		
9' 6" high	Length Width Height		Width	Height	Max. gross	Tare	Max. payload		
	mm	mm	mm	mm	mm	kg	kg	kg	m³
	ft	ft	ft	ft	ft	lbs	lbs	lbs	ft <sup>3</sup>
Wooden floor	13,556	2,352	2,700	2,340	2,597	32,500	4,700	27,800	86.0
Steel container with	44' 55/8"	7' 85/8"	8' 101/4"	7' 81/8"	8' 61/4"	71,650	10,362	61,288	3,037
corrugated walls						32,500	5,050	27,450	86.0
						71,650	11,133	60,517	3,037

Hapag-Ll serial nur excerpt	
HLXU	901100-901599
HLXU	900000-900199

- 1) 10 lashing rings on each top longitudinal rail; particularly suitable for the transport of hanging garments racks.
- <sup>2</sup>) Provided with passive vents.
- 3) Provided with extra lashing rings/bars for the transport of liner bags in the corner posts adjacent to the corner castings.
- 4) For special information please see 20' Hard Top Container.
- 5) Max Gross 30 480 kg



- This container type has been designed and developed by Hapag-Lloyd
- It has been specially constructed for
   loading, e.g. by crane, through roof
  - loading, e.g. by crane, through ro opening and door side
  - heavy loads
  - high and excessively high loads
- With the roof removed and the door header swung out, it is much easier to load cargo by forklift via the door side
- The steel roof is fitted with forklift rings so that it can be removed by using a forklift. The weight of the steel roof is approx. 450 kg (990 lbs)

- In case your cargo has an over-height, the roof sections can be lashed to a side wall inside the container using only approx.
   13 cm (5' 1/8") of space
- Floor height 170 mm (ground level to interior floor surface, tolerance deviation possible)
- If required, we can provide disposable tarpaulins for transport that can be fastened to the walls on the outside using lashing devices
- Forklift pockets for loaded containers
- Can be used for bulk cargo

- Supplied with extra lashing rings/bars for transport of liner bags or hanging garment equipment
- The roof can be easily lifted by hand by 70 mm (2' 3/4"), using the roof-locking devices, so that the door header can be swung out without removing the roof
- Please bear in mind the prevalent weight restrictions for inland transport
- For dimensions of roof and door openings, please see page 22
- For further information, please see our brochure "The Hardtop Container"

		Inside dir	mensions			Capacity		
8' 6" high	Length	Width	Hei	ght	Max.	Tare	Max.	
			Middle	Side	gross		payload	
	mm	mm	mm	mm	kg	kg	kg	m³
	ft	ft	ft	ft	lbs	lbs	lbs	ft <sup>3</sup>
Wooden floor	5,895	2,350	2,384	2,309	32,500	2,850	29,650	32.1
Steel container with corrugated	19' 41/8"	7' 81/2"	7' 97/8"	7' 67/8"	71,650	6,283	65,367	1,134
walls and removable steel roof	5,886	2,342	2,388	2,388 2,313		2,700	27,780	33.0
	19' 3¾"	7' 81/8"	7' 10"	7' 7"	67,196	5,952	61,244	1,165

Hapag-L serial nui excerpt	*
HLXU	365650-365949
HLXU	365000-365449
HLXU	365450-365649

Height middle can be used over a width of 2,000 mm (6'6")

- 1) 10 lashing rings on each top longitudinal rail; particularly suitable for the transport of hanging garments racks.
- <sup>2</sup>) Provided with passive vents.
- <sup>3</sup>) Provided with extra lashing rings/bars for the transport of liner bags in the corner posts adjacent to the corner castings.
- 4) For special information please see 20' Hard Top Container.
- 5) Max Gross 30 480 kg



# This container type has been **designed and developed by Hapag-Lloyd**

- The 40' Hardtop container has been specially constructed for:
  - loading, e.g. by crane, through roof opening and door side
  - long cargo which cannot be loaded into the 40' general container
  - heavy loads
  - high and excessively high loads
- With the roof removed and the door header swung out, it is much easier to load cargo by forklift via the door side

- The two roof sections are fitted with devices to support lifting by forklift truck or crane.
   The weight of each steel roof section is approx. 450 kg (990 lbs)
- In case your cargo has an over-height, the roof sections can be lashed to a side wall inside the container using only approx.
   13 cm (5' 1/8") of space
- Floor height 170 mm (ground level to interior floor surface, tolerance deviation possible)
- If required, we can provide disposable tarpaulins for transport that can be fastened to the walls on the outside using lashing devices

- The roof can be easily lifted by hand by 70 mm (2' 3/4"), using the roof-locking devices, so that the door header can be swung out without removing the roof
- Please bear in mind the prevalent weight restrictions for inland transport
- Removable turnbuckle positioned dead center between both top rails
- For dimension of roof and door openings, please see page 22
- For further information, please see our brochure "The Hardtop Container"

		Inside dir	mensions			Capacity		
8' 6" high	Length	Width	Hei	Height		Tare	Max.	
			Middle	Middle Side			payload	
	mm	mm	mm	mm mm		kg	kg	m <sup>3</sup>
	ft	ft	ft	ft	lbs	lbs	lbs	ft <sup>3</sup>
Wooden floor	12,020	2,342	2388	2,313	30,480	4,700	25,780	67.2
Steel container with corrugated	39' 51/4"	7' 81/8"	7' 10"	7' 7"	67,197	10,362	56,835	2,373
walls and removable steel roof		2,345	2,380	2,300				65.3
		7' 81/4"	7' 95/8"	7' 61/12"				2,306

Hapag-L serial nur excerpt	•
HLXU	465000-465649
HLXU	467950-467999

Height middle can be used over a width of 2,000 mm (6'6")

- 1) 10 lashing rings on each top longitudinal rail; particularly suitable for the transport of hanging garments racks.
- <sup>2</sup>) Provided with passive vents.
- 3) Provided with extra lashing rings/bars for the transport of liner bags in the corner posts adjacent to the corner castings.
- 4) For special information please see 20' Hard Top Container.
- 5) Max Gross 30 480 kg





# This container type has been **designed and developed by Hapag-Lloyd**

- The 40' High Cube Hardtop container has been specially constructed for:
  - loading, e.g. by crane, through roof opening and door side
  - long cargo which cannot be loaded into the 40' general container
  - heavy loads
  - high and excessively high loads
- With the roof removed and the door header swung out, it is much easier to load cargo by forklift via the door side
- The two roof sections are fitted with devices to support lifting by forklift truck or crane. The weight of each steel roof section is approx. 450 kg (990 lbs)
- In case your cargo has an over-height, the roof sections can be lashed to a side wall inside the container using only approx.
   13 cm (5' 1/8") of space
- Floor height 170 mm (ground level to interior floor surface, tolerance deviation possible)
- If required, we can provide disposable tarpaulins for transport that can be fastened to the walls on the outside using lashing devices

- The roof can be easily lifted by hand by 70 mm (2' ¾"), using the roof-locking devices so that the door header can be swung out without removing the roof
- Please bear in mind the prevalent weight restrictions for inland transport
- Lashing devices particularly suitable for transport of hanging garments racks
- Removable turnbuckle positioned dead center between both top rails. This may reduce the cargo height, if left in position and not stored
- For further information, please see our brochure "The Hardtop Container"

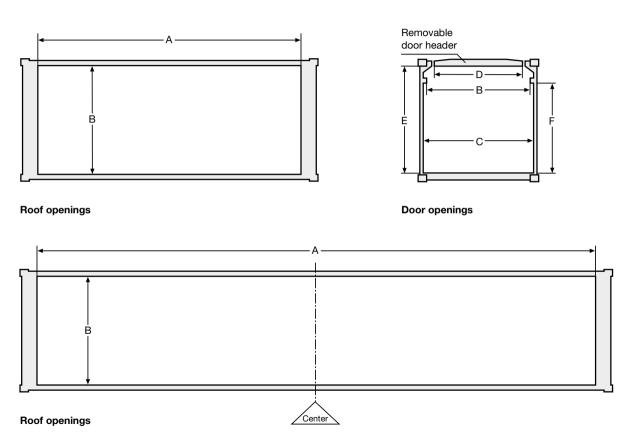
		Inside dir	mensions			Capacity		
9' 6" high	Length	Width	Hei	ght	Max.	Tare	Max.	
			Middle	Side	gross		payload	
	mm	mm	mm	mm	kg	kg	kg	m <sup>3</sup>
	ft	ft	ft	ft ft		lbs	lbs	ft <sup>3</sup>
Wooden floor	12,032	2,352	2,695	2,620	32,500	5,200	27,300	76.3
Steel container with corrugated	39' 55/8"	7' 85/8"	8' 101/8"	8' 71/8"	71,650	11,464	60,186	2,695
walls and removable steel roof	12,020	2,342	2,693	2,618	30,480	4,900	25,580	75.8
	39' 51/4"	7' 81/8"	8' 10"	8' 7"	67,196	10,803	56,394	2,677

Hapag-Ll serial nur excerpt	•
HLXU	666050-666349
HLXU	665000-666049

Inside dimensions					Capacity		
Length	Width	Height		Max.	Tare	Max.	
		Middle	Middle Side			payload	
mm	mm	mm	mm mm		kg	kg	m <sup>3</sup>
ft	ft	ft	ft	lbs	lbs	lbs	ft <sup>3</sup>
12,029	2,350	2,693	2,612	32,500	5,000	27,500	73.9
39' 5½"	7' 8½"	8' 10"	8' 6¾"	71,650	11,023	60,627	2,610
	mm ft 12,029	Length Width  mm mm ft ft  12,029 2,350	Length         Width         He           Middle         Middle           mm         ft         ft           12,029         2,350         2,693	Length         Width         Height           Middle         Side           mm         mm         mm           ft         ft         ft           12,029         2,350         2,693         2,612	Length         Width         Height         Max.           Middle         Side gross kg         gross kg           ft         ft         ft         ft           12,029         2,350         2,693         2,612         32,500	Length         Width         Height         Max. gross         Tare           mm         mm         mm         mm         kg         kg           ft         ft         ft         ft         lbs         lbs           12,029         2,350         2,693         2,612         32,500         5,000	Length         Width         Height         Max. gross         Tare payload kg         Max. payload kg           mm         mm         mm         mm         kg         kg         lbs           ft         ft         ft         ft         gross         kg         kg         kg           12,029         2,350         2,693         2,612         32,500         5,000         27,500

Hapag-Ll serial nun excerpt	
HLBU	803000-803299

- 1) 10 lashing rings on each top longitudinal rail; particularly suitable for the transport of hanging garments racks.
- <sup>2</sup>) Provided with passive vents.
- 3) Provided with extra lashing rings/bars for the transport of liner bags in the corner posts adjacent to the corner castings.
- 4) For special information please see 20' Hard Top Container.
- 5) Max Gross 30 480 kg



**ATTENTION** Reduced inside height due to adjust bar, in the center  $\sim -160 \text{ mm}$ 

	Roof or	penings	Door openings Roof lashed to side wall									
	Length	Width		Width		Hei	ight	Redu	ced inside	ced inside width		loyd
	Α	В	С	D Swing	B Between	E Up to	F Up to	Inside width	Roof opening	Door opening	serial nu excerpt	mber
				header opening	top rails	door header	top rail					
	mm ft	mm ft	mm ft	mm ft	mm ft	mm ft	mm ft	mm ft	mm ft	mm ft		
20'	5,596	2,208	2,340	1,850	2,208	2,277	2,220	2,215	2,148	2,212	HLXU	365650-365449
Wooden floor	18' 41/4"	7' 27/8"	7' 81/8"	6' ¾"	7' 27/8"	7' 55/8"	7' 3/8"	7' 31/8"	7' ½"	7' 3"		
8' 6" high	5,590		2,336	1,896		2,276		2,209	2,142	2,206	HLXU	365000-365949
	18' 4"		7' 8"	6' 25/8"		7' 55/8"		7' 3"	7' 1/4"	7' 2 <sup>7</sup> / <sub>8</sub> "	HLXU	365450-365649
<mark>40'</mark> <b>Wooden</b> floor 8' 6" high	11,724 38' 5½"	2,208 7' 2 <sup>7</sup> / <sub>8</sub> "	2,336 7' 8" 2,334	1,896 6' 2 <sup>5</sup> / <sub>8</sub> " 1,882	2,208 7' 2 <sup>7</sup> / <sub>8</sub> "	2,276 7' 5 <sup>5</sup> / <sub>8</sub> " 2,290	2,220 7' <sup>3</sup> / <sub>8</sub> " 2,125	2,209 7' 3" 2,205	2,142 7' ¼" 2,102	2,206 7' 2 <sup>7</sup> / <sub>8</sub> " 1,996	HLXU	465000-465649 467950-467999
			7' 7 <sup>7</sup> /8"	6' 21/2"		7' 61/8"	6' 11 <sup>5</sup> /8"	7' 2¾"	6' 10%"	6' 61/2"		
40' Wooden floor	11,724 38' 5½"	2,212 7' 2 <sup>1</sup> / <sub>8</sub> "	2,340 7' 8 <sup>1</sup> / <sub>8</sub> "	1,808 5' 11 <sup>1</sup> / <sub>8</sub> "	2,212 7' 3 <sup>1</sup> / <sub>8</sub> "	2,581 8' 5 <sup>5</sup> / <sub>8</sub> "	2,523 8' 3 <sup>3</sup> / <sub>8</sub> "	2,230 7' 3¾"	2,161 7' 1 <sup>1</sup> / <sub>8</sub> "	2,227 7' 3 <sup>5</sup> / <sub>8</sub> "	HLXU	666050-666349
9' 6" high		2,208 7' 2 <sup>7</sup> / <sub>8</sub> "	2,336 7' 8"	1,896 6' 2 <sup>5</sup> / <sub>8</sub> "	2,208 7' 2 <sup>7</sup> / <sub>8</sub> "	2,597 8' 6¼"	2,525 8' 3 <sup>3</sup> / <sub>8</sub> "		2,163 7' 1 <sup>1</sup> / <sub>8</sub> "		HLXU	665000-666049
40¹	11 700	0.014	0.040	1.050	0.014	0.505	0.500	0.000	0.105	0.007	LII DI I	000000 000000
	11,730	2,214	2,340	1,850	2,214	2,565	2,520	2,230	2,165	2,227	HLBU	803000-803299
Steel floor 9' 6" high	38' 5¾"	7' 31/8"	7' 81/8"	6' ¾"	7' 31/8"	8' 5"	8' 31/4"	7' 3¾"	7' 11/4"	7' 35/8"		

1) 10 lashing rings on each top longitudinal rail; particularly suitable for the transport of hanging garments racks.

<sup>&</sup>lt;sup>2</sup>) Provided with passive vents.

<sup>3)</sup> Provided with extra lashing rings/bars for the transport of liner bags in the corner posts adjacent to the corner castings.

<sup>4)</sup> For special information please see 20' Hard Top Container.

<sup>5)</sup> Max Gross 30 480 kg



- Specially designed for
  - over-height cargo
  - heavy loads
  - loading from top side, e.g. by crane
  - loading from door side, e.g. with cargo hanging from overhead tackle
- Floor height 170 mm (ground level to interior floor surface, tolerance deviation possible)

- Door header can be swung out on all open top containers
- If required, we can provide disposable tarpaulins. Using one-way tarpaulins requires that the corner castings be accessible
- For fastening tarpaulins, lashing bars are available on the outside of the walls

- Equipped with forklift pockets for loaded containers
- Numerous lashing devices on the top and bottom longitudinal rails and the corner posts
- Lashing devices have a permissible load of 1,000 kg (2,205 lbs) each
- For dimensions of roof and door openings, please see page 30

		Inside dir	mensions			Capacity		
8' 6" high	Length	Width	Hei	ght	Max.	Tare	Max.	
			Middle	Side	gross		payload	
	mm	mm	mm	mm	kg	kg	kg	m <sup>3</sup>
	ft	ft	ft	ft	lbs	lbs	lbs	ft <sup>3</sup>
Wooden floor	5,895	2,350	2,380	2,340	32,500	2,450	30,050	32.5
Steel container with corrugated	19' 41/8"	7' 81/2"	7' 95/8"	7' 81/8"	71,650	5,402	66,248	1,148
walls and removable tarpaulin			2,376	2,346		2,500	30,000	32.7
			7' 9½"	7' 83/8"		5,512	66,138	1,155

Hapag-Lloyd serial number excerpt					
HLXU	362000-362999				
HLXU	360000-361999				

	Inside dimensions					Capacity		
8' 6" high	Length	Width	Hei	ight	Max.	Tare	Max.	
			Middle	Side	gross		payload	
	mm	mm	mm	mm	kg	kg	kg	m <sup>3</sup>
	ft	ft	ft	ft	lbs	lbs	lbs	ft <sup>3</sup>
Steel floor	5,895	2,352	2,378	2,344	32,500	2,300	30,200	32.5
Steel container with corrugated	19' 4 <sup>1</sup> / <sub>8</sub> "	7' 81/2"	7' 95/8"	7' 81/4"	71,650	5,071	66,579	1,148
walls and removable tarpaulin								

Hapag-L serial nur excerpt	•
HLBU	801000-801599
HLBU	803300-803619

- 1) 10 lashing rings on each top longitudinal rail; particularly suitable for the transport of hanging garments racks.
- <sup>2</sup>) Provided with passive vents.
- 3) Provided with extra lashing rings/bars for the transport of liner bags in the corner posts adjacent to the corner castings.
- 4) For special information please see 20' Hard Top Container.
- 5) Max Gross 30 480 kg



- Specially designed for
  - over-height cargo
  - heavy loads
  - loading from top side, e.g. by crane
  - loading from door side, e.g. with cargo hanging from overhead tackle
- Floor height 170 mm (ground level to interior floor surface, tolerance deviation possible)
- Door header can be swung out on all open top containers
- Lashing devices have a permissible load of 1,000 kg (2,205 lbs) each

For dimensions of roof and door openings, please see page 30

	Inside dimensions				Weights			Capacity
8' 6" high	Length	Width	Hei	ight	Max.	Tare	Max.	
			Middle	Side	gross		payload	
	mm	mm	mm	mm	kg	kg	kg	m³
	ft	ft	ft	ft	lbs	lbs	lbs	ft <sup>3</sup>
Wooden floor	12,030	2,350	2,377	2,347	30,480	3,850	26,630	66.4
Steel container with corrugated	39' 55/8"	7' 81/2"	7' 9½"	7' 83/8"	67,196	8,488	58,708	2,345
walls and removable tarpaulin	12,029		2,380	2,346	32,500	4,050	28,450	66.5
	39' 5½"		7' 95/8"	7' 83/8"	71,650	8,929	62,721	2,348

Hapag-Ll serial nur excerpt	
HLXU	461670-461819
HLXU	560300-566699

	Inside dimensions				Weights			
Length	Width	Hei	Height		Tare	Max.		
		Middle	Side	gross		payload		
mm	mm	mm	mm	kg	kg	kg	m <sup>3</sup>	
ft	ft	ft	ft	lbs	lbs	lbs	ft <sup>3</sup>	
12,029	2,350	2,380	2,344	32,500	4,000	28,500	66.3	
39' 5½"	7' 81/2"	7' 95/8"	7' 71/4"	71,650	8,819	62,831	2,341	
	mm ft 12,029	Length Width  mm mm ft ft  12,029 2,350	Length         Width         Hei           mm         mm         mm           ft         ft         ft           12,029         2,350         2,380	Length         Width         Height           mm         mm         Middle         Side           mm         mm         mm         mm           ft         ft         ft         ft           12,029         2,350         2,380         2,344	Length         Width         Height         Max.           Middle         Side         gross           mm         mm         mm         kg           ft         ft         ft         ft           12,029         2,350         2,380         2,344         32,500	Length         Width         Height gross         Max. gross kg kg lbs           mm         mm         mm         mm         kg kg lbs           ft         ft         ft         ft         lbs         lbs           12,029         2,350         2,380         2,344         32,500         4,000	Length         Width         Height         Max. gross         Tare payload kg kg lbs         Max. payload kg lbs           mm         mm         mm         mm         lbs         lbs           12,029         2,350         2,380         2,344         32,500         4,000         28,500	

Hapag-Ll serial nun excerpt	•
HLBU	800000-800999
HLBU	801600-802099

- 1) 10 lashing rings on each top longitudinal rail; particularly suitable for the transport of hanging garments racks.
- <sup>2</sup>) Provided with passive vents.
- 3) Provided with extra lashing rings/bars for the transport of liner bags in the corner posts adjacent to the corner castings.
- 4) For special information please see 20' Hard Top Container.
- 5) Max Gross 30 480 kg

ISO Size Type Code: 45U1



- Specially designed for
  - over-height cargo
  - heavy loads
  - loading from top side, e.g. by crane
- loading from door side, e.g. with cargo hanging from overhead tackle
- Provides 305 mm (1') extra internal loading height compared to a normal 40' Open Top Container

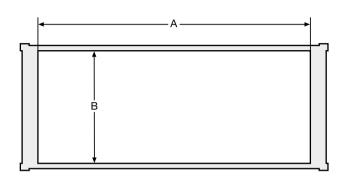
- Provides higher point loads and resistance capability than the 40' Open Top Container
- Provides 8 m³ (283 cu.ft) more loading capacity compared to a normal 40' Open Top Container
- Container built with innovative Hapag-Lloyd steel floor

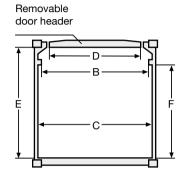
 For further information, please see our brochure "40' High Cube Open Top Container"

	Inside dimensions					Capacity		
9' 6" high	Length	Width	Hei	Height		Tare	Max.	
			Middle	Side	gross		payload	
	mm	mm	mm	mm	kg	kg	kg	m³
	ft	ft	ft	ft	lbs	lbs	lbs	ft <sup>3</sup>
Steel floor	12,029	2,352	2,683	2,649	32,500	4,250	28,250	74.9
Steel container with corrugated	39' 51/2"	7' 85/8"	8' 95/8"	8' 81/4"	71,650	9,370	62,280	2,645
walls and removable tarpaulin								

Hapag-Ll serial nun excerpt	
HLBU	802100-802599

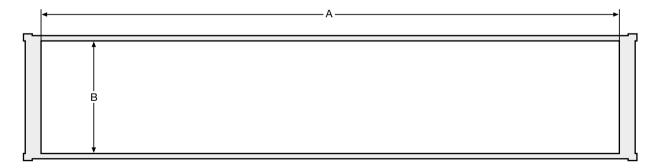
- 1) 10 lashing rings on each top longitudinal rail; particularly suitable for the transport of hanging garments racks.
- <sup>2</sup>) Provided with passive vents.
- 3) Provided with extra lashing rings/bars for the transport of liner bags in the corner posts adjacent to the corner castings.
- 4) For special information please see 20' Hard Top Container.
- 5) Max Gross 30 480 kg





**Roof openings** 

**Door openings** 



**Roof openings** 

	Roof op	penings			Door openings	3			
	Length	Width		Width		He	ight	Hapag-L	_loyd
	Α	В	С	D	В	E	F	serial nu	ımber
				Swing	Between	Up to	Up to	excerpt	
				header opening	top rails	door header	top rail		
	mm	mm	mm	mm	mm	mm	mm		
	ft	ft	ft	ft	ft	ft	ft		
20'	5,338	2,230	2,338	1,900	2,230	2,280	2,231	HLXU	362500-362999
Wooden floor	17' 6¹/8"	7' 3¾"	7' 8"	6' 2¾"	7' 3¾"	7' 5¾"	7' 3¾"	HLXU	360000-361999
8' 6" high									
Steel floor	5,418	2,232	2,340	1,900	2,232	2,280	2,230	HLBU	801000-801599
	· ·								
8' 6" high	17' 9¼"	7' 3 <sup>7</sup> /8"	7' 81/8"	6' 2¾"	7' 3 <sup>7</sup> / <sub>8</sub> "	7' 5%"	7' 3¾"	HLBU	803300-803619
40'	11,573	2,210	2,338	1,902	2,210	2,292	2,131	HLXU	461670-461819
Wooden floor	37' 115/8"	7' 3"	7' 8"	6' 27/8"	7' 3"	7' 61/4"	6' 11 <sup>7</sup> /8"		
8' 6" high	11,552	2,230	2,340	1,900	2,230	2,282	2,163	HLXU	560300-566699
	37' 10¾"	7' 3¾"	7' 81/8"	6' 2¾"	7' 3¾"	7' 57/8"	7' 11/8"		
Steel floor	11,552	2,232	2,352	1,902	2,232	2,280	2,131	HLBU	800000-800999
8' 6" high	37' 10¾"	7' 37/8"	7' 85/8"	6' 27/8"	7' 37/8"	7' 5¾"	6' 117/8"	HLBU	801600-802099
Steel floor	11,552	2,192	2,352	1,900	2,192	2,570	2,435	HLBU	802100-802599
9' 6" high	37' 10¾"	7' 21/4"	7' 85/8"	6' 2¾"	7' 21/4"	8' 51/8"	7' 11 <sup>7</sup> /8"		

- 1) 10 lashing rings on each top longitudinal rail; particularly suitable for the transport of hanging garments racks.
- <sup>2</sup>) Provided with passive vents.
- 3) Provided with extra lashing rings/bars for the transport of liner bags in the corner posts adjacent to the corner castings.
- 4) For special information please see 20' Hard Top Container.
- 5) Max Gross 30 480 kg

## STEEL-FLOOR CONTAINER – ALL TYPES

The steel-floor container has been nominated as a finalist in various innovation and efficiency award categories. Designed and developed by Hapag-Lloyd, it offers the following advantages:

### Solid

- Lighter than containers with the traditional or hybrid floor that leads to additional payload
- Higher certified point loads and resistance capability
- Higher stability during the lifetime guaranteed

### **Eco-friendly**

- More sustainable
- Longer life cycle without wear and tear
- 100 % recyclable

### Clean

- Almost odourless
- Easier, cheaper and faster to clean
- No use of chemical treatments needed
- Easier to prepare for food grade shipments



### Secure

- Certified by DNV-GL and BV (Bureau Veritas)
- More cargo-securing devices than industry standard

	Inside dimensions			Door or	penings		Capacity		
22G1 8' 6" high	Length mm	Width mm	Height mm	Width mm	Height mm	Max. gross kg	Tare kg	Max. payload kg	m <sup>C</sup>
	ft	ft	ft	ft	ft	lbs	lbs	lbs	ft <sup>3</sup>
	5,900	2,352	2,393	2,340	2,292	32,500	2,250	30,250	33.2
	19' 41/4"	7' 85/8"	7' 101/4"	7' 81/8"	7' 61/4"	71,650	4,960	66,690	1,172
			2,395				2,570	29,930	
			7' 101/4"				5,666	65,984	
							2,300	30,200	
							5,071	66,579	

Hapag-Lloyd serial number excerpt						
HLBU	171950-173449					
HLBU	173450-174949					
HLXU	340700-340799					
HLBU	136800-139299					

# STEEL-FLOOR CONTAINER – ALL TYPES

	Insid	de dimens	ions	Door of	penings		Capacity			
45G1 9' 6" high	Length	Width	Height	Width	Height	Max. gross	Tare	Max. payload		
· ·	mm	mm	mm	mm	mm	kg	kg	kg	m <sup>3</sup>	
	ft	ft	ft	ft	ft	lbs	lbs	lbs	ft <sup>3</sup>	
	12,032	2,352	2,700	2,340	2,597	32,500	4,300	28,200	76.4	
	39' 55/8"	7' 85/8"	8' 101/4"	7' 81/8"	8' 61/4"	71,650	9,480	62,170	2,698	
		2,342					3,950	28,850	76.3	
		7' 81/8"					8,708	63,603	2,695	
							3,830	28,670		
							8,444	63,206		

Hapag-L serial nui excerpt	•
HLXU	655900-655999
HLBU	174950-175149
HLBU	127700-128699

	Inside dimensions				Weights			Capacity		
	Length	Width	Height		Max.	Tare	Max.		Hapag-L	loyd
			Middle	Side	gross		payload	serial number	mber	
	mm	mm	mm	mm	kg	kg	kg	m <sup>3</sup>	excerpt	
	ft	ft	ft	ft	lbs	lbs	lbs	ft <sup>3</sup>		
22U1	5,895	2,352	2,378	2,344	32,500	2,300	30,200	32.5	HLBU	801000-801599
8' 6" high	19' 4 <sup>1</sup> / <sub>8</sub> "	7' 8½"	7' 95/8"	7' 81⁄4"	71,650	5,071	66,579	1,148	HLBU	803300-803619
42U1	12,029	2,350	2,380	2,344	32,500	4,000	28,500	66.3	HLBU	800000-800999
8' 6" high	39' 5½"	7' 8½"	7' 95/8"	7' 71/4"	71,650	8,819	62,831	2,341	HLBU	801600-802099
45U1	12,029	2,352	2,683	2,649	32,500	4,250	28,250	74.9	HLBU	802100-802599
9' 6" high	39' 5½"	7' 85/8"	8' 95/8"	8' 81/4"	71,650	9,370	62,280	2,645		
P45V6RKS	12,029	2,350	2,693	2,612	32,500	5,000	27,500	73.9	HLBU	803000-803299
1) <sub>9</sub> 10 lashing rings on each top lo 2) Provided with passive vents.	ngitudinal	rai <del>l,</del> particu	ıla <b>r</b> ly <b>fo</b> iita	blegfog3the	tr <b>anseso</b> rt	of hanging	9 <b>60,627</b> ts	ra2k610		
<ul><li>3) Provided with extra lashing ring</li><li>4) For special information please</li></ul>	Υ			r bags in th	ne corner	posts adjad	ent to the	corner cast	tings.	

<sup>5)</sup> Max Gross 30 480 kg



- Suitable for heavy loads and oversized cargo
- Equipped with fork-lift pockets for loaded containers
- Numerous very strong lashing devices on the corner posts, longitudinal rails and on base ends
- Lashing devices have a permissible load up to 5,000 kg (11,023 lbs) each

- Maximum payload can only be used if cargo weight is distributed over the total floor area of Flatrack
- If heavy loads are shorter, the payload is reduced. Please contact your Hapag-Lloyd office for stowage advice
- Flatracks are delivered without stanchions.
   If stanchions are required, please inform us upon booking
- Flatracks are equipped with spring-assisted collapsible end walls and twistlocks to interlock 7 units into a 8'6" high pile
- Timber-treated according to Australian requirements
- Welding on Flatracks is not allowed

		In	side dimensio	ons			Weights	Hapag-Lloyd serial number excerpt		
8' 6" high	Length Width between between corner corner posts posts		Width over floor/ bottom side rails	Height floor to top face (inside height)	Height of bottom	Max. gross	Tare			
	mm ft	mm ft	mm ft	mm ft	mm ft	kg lbs	kg lbs	kg Ibs		
Flat/Platform	5,612	2,227	2,210	2,219	370	34,000	2,740	31,260	HLXU	268800-269199
vith flushfolding	18' 4 <sup>7</sup> /8"	7' 35/8"	7' 3"	7' 33/8"	1' 21/2"	74,957	6,041	68,916		
end walls and softwood floor	5,638 18' 6"		2,208 7' 2 <sup>7</sup> / <sub>8</sub> "	2,235 7' 4"					HLXU	268600-268799
			2,194	2,233		40,000	2,940	37,060	HLXU	368000-368699
			7' 23/8"	7' 37/8"		88,184	6,482	81,702		
						45,000	2,900	42,100	HLXU	368700-369199
						99,207	6,393	92,814		

- 1) 10 lashing rings on each top longitudinal rail; particularly suitable for the transport of hanging garments racks.
- <sup>2</sup>) Provided with passive vents.
- 3) Provided with extra lashing rings/bars for the transport of liner bags in the corner posts adjacent to the corner castings.
- 4) For special information please see 20' Hard Top Container.
- 5) Max Gross 30 480 kg





- Suitable for heavy loads and oversized cargo
- Extraordinary, very strong frame design with strong end walls allowing bracing and stacking
- Flatracks are equipped with spring-assisted collapsible flushfolding end walls and twistlocks to interlock 4 units into a 8' 6" high pile
- Usable as "tween decks" in cargo holds and on hatch covers for break bulk cargoes

- Numerous very strong lashing devices on longitudinal rails and base ends have a permissible load up to 5,000 kg (11,023 lbs) each
- Gooseneck tunnel on both ends of 40' High Cube Flats
- The permissible payload of the Flatrack depends on the resting length of the cargo on the Flatracks side rails
- Maximum payload can only be used if cargo weight is distributed over the full length of the side rails

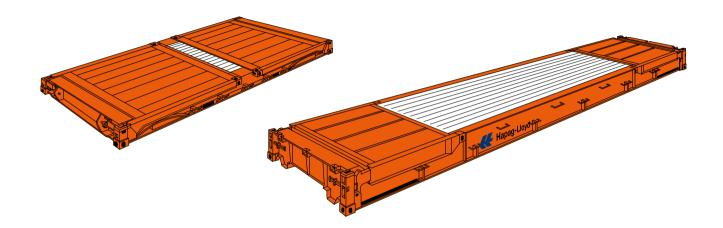
- If heavy loads are shorter, the payload is reduced. Please contact your Hapag-Lloyd office for stowage advice
- Heavy cargo must rest on the main girder
- Flatracks are delivered without stanchions
- Timber-treated according to Australian requirements
- Welding on Flatracks is not allowed

		In	side dimensio	ons			Weights				
9' 6" high	Length	Width	Width over	Height floor	Height	Max.	Tare	Max.	Hapag-Lloyd		
	between	between between floor/ to		to top face	to top face of bottom			payload	serial number		
	corner	corner	bottom	(inside					excerpt		
	posts	posts	side rails	height)							
	mm	mm	mm	mm	mm	kg	kg	kg			
	ft	ft	ft	ft	ft	lbs	lbs	lbs			
Flat/Platform	11,652	2,224	2,368	2,248	648	50,000	5,950	44,050	HLXU	669800-669899	
with flushfolding	38' 2¾"	7' 31/2"	7' 91/4"	7' 41/2"	2' 11/2"	110,230	13,117	97,113			
end walls and		2,226	2,347	2,264		55,000	5,900	49,100	HLXU	869000-869599	
softwood floor		7' 35/8"	7' 83/8"	7' 51/8"		121,253	13,007	108,246			
		2,178	2,370	2,258			5,850	49,150	HLXU	868000-868499	
		7' 1¾"	7' 91/4"	7' 4 <sup>7</sup> /8"			12,897	108,356			
		2,148	2,358	2,264		60,000	5,800	54,200	HLBU	802700-802999	
		7' 1/2"	7' 8¾"	7' 51/8"		132,276	12,787	119,489			

- 1) 10 lashing rings on each top longitudinal rail; particularly suitable for the transport of hanging garments racks.
- <sup>2</sup>) Provided with passive vents.
- 3) Provided with extra lashing rings/bars for the transport of liner bags in the corner posts adjacent to the corner castings.
- 4) For special information please see 20' Hard Top Container.
- 5) Max Gross 30 480 kg

### PLATFORM (COLLAPSED FLATRACK)

### ISO Size Type Code: according to Flat Series



- Suitable for heavy loads and oversized length cargo
- Modified bottom construction designed for loads up to 60,000 kg (123,276 lbs)
- Gooseneck tunnel on both ends of 40', platforms
- Easy handling/transportation:
  - 20' interlocked pile of max. 7 units
  - 40' interlocked pile of max. 4 units
  - Combined height of less than 2,591 mm/8' 6"

- Timber-treated according to Australian requirements
- Numerous very strong lashing devices
- Allows for transport of heavy loads concentrated on a small load surface area of the floor
- If you have special requirements for large and heavy cargoes exceeding below platform limitations, please contact your local Hapag-Lloyd office

- Individual solution planning for your scenario may already be worked out or can be calculated on short notice
- For **break bulk** shipments, the static load for 40' Platforms is up to **85,000 kg** (187,390 lbs) as foundation base
- For other features please, refer to respective Flatrack series

# PLATFORM (COLLAPSED FLATRACK)

	Ins	side dimensio	ons	Weights			
20'	Length mm ft	Width mm ft	Height of bottom mm ft	Max. gross kg Ibs	Tare kg lbs	Max. payload kg lbs	
Flat/Platform with flushfolding end walls and softwood floor 1' 11/4" high	6,058 20'	2,438 8'	370 1' 2½"	34,000 74,957	2,740 6,041	31,260 68,916	
				40,000 88,184 45,000 99,207	2,940 6,482 2,900 6,393	37,060 81,702 42,100 92,814	

	Hapag-Lloyd serial number excerpt							
HLXU	268800-269199							
	268600-268799							
HLXU	368000-368699							
HLXU	368700-369199							

Ins	side dimensio	ons	Weights			
Length	Width	Height	Max.	Tare	Max.	
		of bottom	gross		payload	
mm	mm	mm	kg	kg	kg	
ft	ft	ft	lbs	lbs	lbs	
12,192	2,245	648	50,000	5,950	44,050	
40'	7' 43/8"	2' 1½"	110,230	13,117	97,113	
			55,000	5,900	49,100	
			121,253	13,007	108,246	
				5,850	49,150	
				12,897	108,356	
			60,000	5,800	54,200	
	Length mm ft 12,192	Length Width  mm mm ft ft ft  12,192 2,245	mm mm mm mm ft ft ft ft 12,192 2,245 648	Length Width of bottom gross kg lbs  12,192	Length         Width of bottom mm mm ft         Height of bottom mm kg lbs         Max. gross kg kg lbs         Tare gross kg lbs           12,192         2,245 7' 43/8"         648 50,000 5,950 110,230 13,117 55,000 5,900 121,253 13,007 5,850 12,897	

	Hapag-Lloyd serial number excerpt								
HLXU	669800-669899								
HLXU	869000-869599								
HLXU	868000-868499								
HLBU	802700-802999								

- 2) Provided with passive vents.
- 3) Provided with extra lashing rings/bars for the transport of liner bags in the corner posts adjacent to the corner castings.
- 4) For special information please see 20' Hard Top Container.
- 5) Max Gross 30 480 kg

# REFRIGERATED CONTAINER (TEMPERATURE-CONTROLLED CONTAINER)

ISO Size Type Code: 22R1, 22R9





- Low CO<sub>2</sub> footprint due to less power-consuming refrigeration technology
- Pre-Trip Inspection (PTI) and maintenance procedure prior to each shipment
- Container built and tested to fulfil or even exceed industrial standards and regulations
- Constant high airflow for perishable products guarantees best temperature maintenance
- Hygienically designed sealing-free container with side lining protecting scuff lining
- Container certified for cold treatment control e.g. meeting requirement of the USDA
- Contemporary insulation factors

- Low tare weight offers advantage of high payload designed container
- Dedicated equipment available for non-foodstuff cargoes
- Container available to maintain temperature control range as low as -40°C up to +30°C
- Container built to maintain temperature in ambient environment up to 50°C
- Multi-temperature setting (MTS) option available
- "On demand" defrosting assists to avoid unnecessary heat supply

- Reefer containers equipped with de-humidification option (including sensor)
- Maximum stowage height indicated by red line inside the container in order to ensure proper air circulation
- ATO-DLO certified by Agrotechnological Research Institute e.g. for flower bulb transportation, bulb mode option available
- All containers are suitable for shore power supply, voltages: 380V / 50 Hz to 460V / 60Hz
- For the technical specification and illustration of electric plug, see page 48


		Inside d	imensions	3	Door o	penings		Weights		Capacity		
8' 6" high	Length	Width	Height	Max. stow. height (to load line)		Height	Max. gross	Tare	Max. payload		Hapag-L serial nui excerpt	•
	mm	mm	mm	mm	mm	mm	kg	kg	kg	m <sup>3</sup>		
	ft	ft	ft	ft	ft	ft	lbs	lbs	lbs	ft <sup>3</sup>		
	5,450	2,284	2,267	2,184	2,290	2,264	30,480	2,905	27,575	28.2	HLXU	371450-371949
	17' 101/2"	7' 57/8"	7' 51/4"	7' 2"	7' 6 <sup>1</sup> / <sub>8</sub> "	7' 51/8"	67,196	6,404	60,792	996		
		2,280	2,259	2,159			32,000	2,860	29,140	28.1	HLXU	374050-375049
		7' 5¾"	7' 47/8"	7' 1"			70,547	6,305	64,242	1,006		
	5,446	2,293	2,255	2,155			30,480	2,920	27,560	28.2	HLXU	372800-373799
	17' 10 <sup>3</sup> / <sub>8</sub> "	7' 61/4"	7' 4¾"	7' 7/8"			67,196	6,437	60,759	996		
	5,454	2,290	2,263	2,163		2,252	31,400	2,770	28,630		HLXU	375350-375849
	17' 10¾"	7' 61/8"	7' 51/8"	7' 11/8"		7' 45/8"	69,220	6,110	63,118			
Non-Foodstuff	5,535	2,316	2,331	2,211	2,316	2,290	30,480	3,030	27,450	29.9	HLXU	171150-171249
	18' 1¹/ <sub>7</sub> "	7' 71/8"	7' 7¾"	7' 3"	7' 71/8"	7' 61/8"	67,196	6,680	60,516	1,056		
		2,284	2,270	2,150	2,290	2,264	30,480	2,900	27,580	28.7	HLXU	171250-171643
		7' 57/8"	7' 53/8"	7' 5/8"	7' 6 <sup>1</sup> / <sub>8</sub> "	7' 5 <sup>1</sup> / <sub>8</sub> "	67,196	6,393	60,803	1,014		

#### **REMARKS**

- 1) 10 lashing rings on each top longitudinal rail; particularly suitable for the transport of hanging garments racks.
- 2) Provided with passive vents.
- 3) Provided with extra lashing rings/bars for the transport of liner bags in the corner posts adjacent to the corner castings.
- 4) For special information please see 20' Hard Top Container.
- 5) Max Gross 30 480 kg

ISO Size Type Code: 45R1 High Cube, 45R9

- Low CO₂ footprint due to less power-consuming refrigeration technology
- Pre-Trip Inspection (PTI) and maintenance procedure prior each shipment
- Container built and tested to fulfill or even exceed industrial standards and regulations
- Constant high airflow for perishable products guarantees best temperature maintenance
- Hygienically designed sealing-free container with side lining protecting scuff lining
- Container certified for cold treatment control
   e.g. meeting requirement of the USDA
- Contemporary insulation factors
- Low tare weight offers advantage of high payload designed container
- Dedicated equipment available for non-foodstuff cargoes
- Container available to maintain temperature control range as low as -40°C up to +30°C



- Container built to maintain temperature in ambient environment up to 50°C
- Multi-temperature setting (MTS) option available
- "On demand" defrosting assists to avoid unnecessary heat supply
- Reefer containers equipped with de-humidification option (including sensor)
- Maximum stowage height indicated by red line inside the container in order to ensure proper air circulation

- Tailor-made atmosphere (TMA) via gas injection (controlled atmosphere technology) available
- ATO-DLO certified by Agrotechnological Research Institute e.g. for flower bulb transportation, bulb mode option available
- All containers are suitable for shore power supply, voltages: 380V / 50 Hz to 460V / 60Hz
- For the technical specification and illustration of electric plug, see page 48

		Inside di	mensions	3	Door o	Door openings		Weights		Capacity		
9' 6" high	Length	Width	Height mm	Max. stow. height (to load line) mm	mm	Height mm	Max. gross kg	Tare kg	Max. payload kg	m³	Hapag-L serial nu excerpt	
	ft	ft	ft	ft	ft	ft	lbs	lbs	lbs	ft <sup>3</sup>		
	11,578	2,280	2,525	2,425	2,276	2,535	34,000	4,300	29,700	66.7	HLXU	676100 - 676599
	37' 11¾"	7' 5¾"	8' 33/8"	7' 11½"	7' 55/8"	8' 3¾"	74,957	9,480	65,477	2,356		
	11,599	2,290	2,545		2,290	2,557	34,000	4,420	29,580	67.6	HLXU	877530-880529
	38' 1/4"	7' 61/8"	8' 41/8"		7' 61/8"	8' 45/8"	74,956	9,744	65,212	2,387		
	11,580	2,290	2,540	2,420		2,569	34,000	4,450	29,550	67.3	HLXU	870000-872099
	37' 117/8"	7' 61/8"	8' 4"	7' 111/4"		8' 51/8"	74,957	9,810	45,146	2,380		
Controlled	11,590	2,290	2,540	2,420			34,000	4,570	29,430	67.4	HLBU	904000-904999
atmosphere technology (ExtraFresh)	38' 1/4"	7' 61/8"	8' 4"	7' 11 1/4"			74,956	10,075	64,881	2,381		
Controlled		2,280					34,000	4,800	29,200	67.4	LNXU	965000-965999
atmosphere technology (EverFresh)		7' 5¾"					74,956	10,582	64,374	2,380		
Non-Foodstuff	11,580	2,290	2,543	2,423	2,294	2,550	34,000	4,550	29,450	67.4	HLXU	777000-777484
	37' 11 <sup>7</sup> / <sub>8</sub> "	7' 61/8"	8' 41/8"	7' 113/8"	7' 61/4"	8' 43/8"	74,957	10,031	64,925	2,380		
	11,590	2,294	2,594	2,474	2,290	2,569	34,000	4,660	29,340	67.9	HLXU	777500-777699
	38' 1/4"	7' 61/4"	8' 61/8"	8' 13/8"	7' 61/8"	8' 51/8"	74.956	10,273	64,683	2,398		

#### **REMARKS**

- 1) 10 lashing rings on each top longitudinal rail; particularly suitable for the transport of hanging garments racks.
- 2) Provided with passive vents.
- 3) Provided with extra lashing rings/bars for the transport of liner bags in the corner posts adjacent to the corner castings.
- 4) For special information please see 20' Hard Top Container.
- 5) Max Gross 30 480 kg

### CONTROLLED ATMOSPHERE

With the ability to change the composition of the air in a reefer container, the ripening process of "living" cargo such as fruit or plants can be effectively controlled.

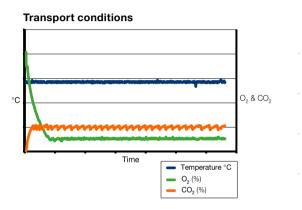
Tech. description

The products reach their destination considerably fresher and in better quality

Products can be transported over greater distances, opening up new market potential

Shipments in our refrigerated containers are a real cost-effective alternative to airfreight

Provides flexibility of goods carried in the supply chain



To meet your specific individual requirements, we offer the following Controlled Atmosphere technologies:

A technology designed to control and preserve the desired transport atmosphere for fruits and vegetables

Hapag-Lloyd ExtraFresh takes advantage of the natural fruit respiration process to slow down the ripening

Maintain the cargo's quality and extend the product's shelf life

Hapag-Lloyd ExtraFresh containers are equipped with oxygen (O<sub>2</sub>) and carbon dioxide (CO<sub>2</sub>) sensors and an automatic fresh air ventilation system – to provide the optimum transport conditions for your fruits and vegetables. In addition, ethylene scrubbers are

available for sensitive cargoes. Typical products for "ExtraFresh" technology include avocados, bananas and mangoes.

### CHANGE OF TEMPERATURE SETPOINT ON REFRIGERATED CONTAINERS



### Thermo King

To change the controller setpoint, turn the **UNIT ON/OFF** switch **ON**.

Complete the following steps:

- 1. Press the key.
- 2. Press the or key to scroll to TEMP SETP line.
- 3. Press the key. For a minus setpoint, press the key first. Type the new temperature setpoint in using the general purpose keypad.
- Press and hold the key until the cursor stops flashing. The new setpoint appears in the LCD display.
- 5. Press the key to exit the menu.



### Thermo King (MP4000)

- 1. Press the 🔼 key.
- 2. Press the **F2** or **F3** key to change the setpoint.
- 3. Press and hold the 4 key until you are returned to the main screen. The new setpoint appears in the LCD display.

### CHANGE OF TEMPERATURE SETPOINT ON REFRIGERATED CONTAINERS

### Carrier

- 1. Press the or key to change the setpoint (the left display will blink).
- Press the ENTER key at the desired setting to confirm and exit the selection menu.



#### Daikin

- 1. Press the Skey to scroll to "SET-SPC".
- 2. Press the or key to change the setpoint.
- 3. Press the key to set desired setting and exit the menu.

## MCI - StarCool

### Change the temperature setpoint

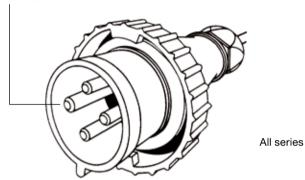
- Press the or key to change the setpoint.
- Press the key for 3 seconds at the desired setting to confirm and exit the menu.





### ELECTRIC PLUG ON REFRIGERATED CONTAINERS

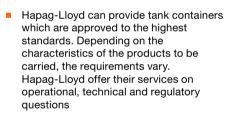
#### Farth contact



- Refrigerated containers are equipped with a 380 V/50 Hz to 460 V/60 Hz (32 A) plug
- There are fixed cables with a length of up to 18 m (49 ft)
- Couplings for adapters are available
- Adapters are subject to corresponding safety regulations

### 380/460 V plugs:

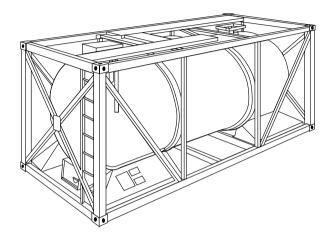
- 4 poles according to CEE
- According to ISO 1496-2 annex M
- Earth contact in 3 o'clock position according to socket



- Separate tank fleets are available for:
  - FOODSTUFFS, e.g.:
  - Alcohols
  - Fruit juices
  - Edible oils
  - Food additives

#### CHEMICAL PRODUCTS, e.g.:

- Flammables
- Oxidising agents
- Toxic substances
- Corrosives




- Tanks must be filled to not less than 80% of their capacity to avoid dangerous surge/ swell during transport
- Tanks must not be filled to 100 % of their capacity. Sufficient ullage space shall be left – which must be determined depending on the thermal expansion of the product to be carried
- Certain dangerous products must be carried in tanks having no openings below the surface level of the liquid. Such tanks must be discharged through a syphon pipe by either pressure or pumping

- National road/rail weight limitations have to be maintained when arranging land transports
- For the cleaning of tanks and disposal of residues, dedicated rules apply

# ESSENTIAL CONVERSION FACTORS

Multiple number of	by	to obtain equivalent
		number of
Inches/in	25.4	Millimetres/mm
Feet/ft	0.3048	Metres/m
Millimetres/mm	0.0394	Inches/in
Metres/m	3.281	Feet/ft
Sq. Metres/m <sup>2</sup>	10.7639	Sq. Feet/ft <sup>2</sup>
Sq. Feet/ft <sup>2</sup>	0.0929	Sq. Metres/m <sup>2</sup>
Cu. Feet/ft <sup>3</sup>	0.0283	Cu. Metres/m <sup>3</sup>
Cu. Metres/m <sup>3</sup>	35.315	Cu. Feet/ft <sup>3</sup>
Litres	0.0353	Cu. Feet/ft <sup>3</sup>
Cu. Feet/ft <sup>3</sup>	28.317	Litres
Litres	0.2642	U.S. Gallons
U.S. Gallons	3.785	Litres
Litres	0.22	U.K. Gallons
U.K. Gallons	4.5461	Litres
U.K. Gallons	1.2001	U.S. Gallons
U.S. Gallons	0.8327	U.K. Gallons
Kilograms/kg	2.2046	Pounds/lb
Pounds/lb	0.4536	Kilograms/kg
Long Tons (2240 lb)	1.01605	Tonnes (2204.62 lb)
Tonnes (1000 kg)	0.9842	Long Tons (1016.05 kg)
Bar	14.504	PSI
PSI	0.06895	Bar
Inches HG	0.4912	PSI
PSI	2.036	Inches HG
kg/sq. cm	14.223	PSI
PSI	0.0703	kg/sq. cm
kg/sq. cm	0.9807	Bar
Bar	1.02	kg/sq. cm
kg/sq. cm	28.976	Inches HG
Inches HG	0.0345	kg/sq. cm
Degrees Fahrenheit	5/9, after subtracting 32	Degrees Celsius (Centigrade)
Degrees Celsius (Centigrade)	9/5, and add 32	Degrees Fahrenheit



# CONTAINER SIZE TYPE CODES ACCORDING TO ISO 6346

Size (L x H)	Type	ISO type group 1	ISO size type 2	ISO type group di* 1a	ISO size type di* 2a
20' x 8"	General Purpose	20GP	20G0		
20' x 8'6"	General Purpose	22GP	22G0		
		22GP	22G1		
20' x 8'6"	Bulk	22BU	22B0		
20' x 8'6"	Open Top	22UT	22U1		
20' x 8'6"	Hardtop	22UP *	22U6	22UT	22U6
20' x 1'11/4"	Platform	29PL	29P0		
20' x 8'	Flat (fixed ends)	20PF	20P1		
20' x 8'6"	Flat (fixed ends)	22PF	22P1		
20' x 8'6"	Flat (collapsible)	22PC	22P3		
20' x 8'6"	Refrigerated	22RT	22R1		
20' x 8'6"	Refrigerated (no foodstuffs)	22RC*	22R9*	22RT	22R1
40' x 8'6"	General Purpose	42GP	42G0		
		42GP	42G1		
40' x 9'6"	High Cube GP	45GP	45G0		
		45GP	45G1		

Size (L x H)	Туре	ISO type group 1	ISO size type 2	ISO type group di* 1a	ISO size type di* 2a
40' x 8'6"	Open Top	42UT	42U1		
40' x 9'6"	High Cube Open Top	45UT	45U1		
40' x 8'6"	Hardtop	42UP*	42U6	42UT	42U6
40' x 9'6"	High Cube Hardtop	45UP*	45U6	45UT	45U6
40' x 2'	Platform	49PL	49P0		
40' x 8'6"	Flat (fixed ends)	42PF	42P1		
40' x 8'6"	Flat (collapsible)	42PC	42P3		
40' x 9'6"	Flat (collapsible)	45PC	45P3		
40' x 8'6"	Refrigerated	42RT	42R1		
40' x 8'6"	Refrigerated (diesel genset)	42RS	42R3		
40' x 8'6"	Refrigerated (no foodstuffs)	42RC*	42R9*	42RT	42R3
40' x 9'6"	Refrigerated	45RT	45R1		
40' x 9'6"	Refrigerated (no foodstuffs)	45RC*	45R9*	45RT	45R1
45' x 9'6"	High Cube Cont.	L5GP	L5G1		

<sup>\*)</sup> Some types/groups in columns "1" and "2" are marked as non-ISO.

<sup>&</sup>quot;\*" means ISO spares codes have been used. If official ISO codes required for data interchange (di), please use entries in columns "1a" and "2a".



#### Disclaimer:

While we assume that the information and content provided by us is true and correct, it may, nevertheless, contain errors or inaccuracies. Hapag-Lloyd does not assume any liability for the accuracy of the information and content provided in the brochure, or for the consequences resulting from using the information and con-tent provided in the brochure. Hapag-Lloyd does not guarantee or claim that said information and content is exhaustive. Claims as to the exhaustive nature of said information and content are excluded. The information and content is only provided for advertising purposes and is non-binding. No explicit or implied warranties or guarantees are made.

